1 Overlapping Communication with Computation

- The MPI programs we developed so far used <u>blocking send and receive</u> operations whenever they needed to perform <u>point-to-point</u> communication.
- Recall that a blocking send operation <u>remains blocked</u> until the message has been copied out of the <u>send buffer</u>
 - either into a system buffer at the source process
 - or sent to the destination process.
- Similarly, a blocking receive operation returns only after the message has been received and copied into the receive buffer.
- It will be preferable if we can overlap the transmission of the data with the computation.
- Since many recent distributed-memory parallel computers have dedicated communication controllers,
- that can perform the transmission of messages without interrupting the CPUs.

1.1 Non-Blocking Communication Operations

- In order to overlap communication with computation, MPI provides a pair of functions for performing non-blocking send and receive operations.
 - MPI_Isend ⇒ starts a send operation but does not complete,
 that is, it returns before the data is copied out of the buffer.
 - MPI_Irecv ⇒ starts a receive operation but returns before the data has been received and copied into the buffer.
- With the support of appropriate hardware, the transmission and reception of messages can proceed **concurrently** with the computations.
- At a later point in the program, a process that has started a non-blocking send or receive operation must make sure that this operation has completed before it proceeds with its computations.

- This is because a process that has started a non-blocking send operation may want to
 - overwrite the buffer that stores the data that are being sent,
 - or a process that has started a non-blocking receive operation may want to use the data.
- To check the completion of non-blocking send and receive operations, MPI provides a pair of functions
 - 1. **MPI_Test** ⇒ tests whether or not a non-blocking operation has finished
 - 2. **MPI_Wait** \Longrightarrow waits (i.e., gets blocked) until a non-blocking operation actually finishes.

```
int MPI_Isend(void *buf, int count, MPI_Datatype datatype,
    int dest, int tag, MPI_Comm comm, MPI_Request *request)
int MPI_Irecv(void *buf, int count, MPI_Datatype datatype,
    int source, int tag, MPI_Comm comm, MPI_Request *request)
```

- MPI_Isend and MPI_Irecv functions allocate a request object and return a pointer to it in the request variable.
- This request object is used as an argument in the MPI_Test and MPI_Wait functions to identify the operation whose status we want to query or to wait for its completion.
- The MPI_Irecv function does not take a <u>status</u> argument similar to the blocking receive function,
- but the status information associated with the receive operation is returned by the MPI_Test and MPI_Wait functions.

```
int MPI_Test(MPI_Request *request, int *flag, MPI_Status *status)
int MPI_Wait(MPI_Request *request, MPI_Status *status)
```

- MPI_Test tests whether or not the non-blocking send or receive operation identified by its *request* has finished.
- It returns flag = true (non-zero value in C) if it is completed.

- The request object pointed to by request is deallocated and request is set to MPI_REQUEST_NULL.
- Also the *status* object is set to contain information about the operation.
- It returns flag = false (a zero value in C) if it is not completed.
- The *request* is not modified and the value of the *status* object is undefined.
- The MPI_Wait function blocks until the non-blocking operation identified by request completes.
- For the cases that the programmer wants to explicitly deallocate a request object, MPI provides the following function.

```
int MPI_Request_free(MPI_Request *request)
```

- Note that the deallocation of the request object does not have any effect on the associated non-blocking send or receive operation.
- That is, if it has not yet completed it will proceed until its completion.
- Hence, one must <u>be careful</u> before explicitly deallocating a request object,
- since without it, we cannot check whether or not the non-blocking operation has completed.
- A non-blocking communication operation can be matched with a corresponding blocking operation.
- For example, a process can send a message using a non-blocking send operation and this message can be received by the other process using a blocking receive operation.
- Avoiding Deadlocks; by using non-blocking communication operations we can remove most of the deadlocks associated with their blocking counterparts.
- For example, the following piece of code is not safe.

```
1
    int a[10], b[10], myrank;
2
    MPI_Status status;
3
4
    MPI_Comm_rank(MPI_COMM_WORLD, &myrank);
5
    if (myrank == 0) {
6
      MPI_Send(a, 10, MPI_INT, 1, 1, MPI_COMM_WORLD);
7
      MPI_Send(b, 10, MPI_INT, 1, 2, MPI_COMM_WORLD);
8
9
     else if (myrank == 1) {
      MPI_Recv(b, 10, MPI_INT, 0, 2, &status,
10
                                       MPI_COMM_WORLD);
11
      MPI_Recv(a, 10, MPI_INT, 0, 1, &status,
                                       MPI_COMM_WORLD);
    }
12
13
     . . .
```

- However, if we replace <u>either the send or receive</u> operations with their non-blocking counterparts, then the code will be safe, and will correctly run on any MPI implementation.
- Safe with non-blocking communication operations;

```
int a[10], b[10], myrank;
    MPI_Status status;
2
    MPI_Request requests[2];
5
    MPI_Comm_rank(MPI_COMM_WORLD, &myrank);
6
    if (myrank == 0) {
      MPI_Send(a, 10, MPI_INT, 1, 1, MPI_COMM_WORLD);
      MPI_Send(b, 10, MPI_INT, 1, 2, MPI_COMM_WORLD);
8
9
10
    else if (myrank == 1) {
      MPI_Irecv(b, 10, MPI_INT, 0, 2, &requests[0],
11
                                     MPI_COMM_WORLD);
      MPI_Irecv(a, 10, MPI_INT, 0, 1, &requests[1],
12
                                     MPI_COMM_WORLD);
    } //Non-Blocking Communication Operations
13
```

- This example also illustrates that the non-blocking operations started by any process can <u>finish</u> in any order depending on the transmission or reception of the corresponding messages.
- For example, the second receive operation will finish before the first does.

2 Collective Communication and Computation Operations

- MPI provides an extensive set of functions for performing commonly used collective communication operations.
- All of the collective communication functions provided by MPI <u>take as</u> an argument a communicator that defines the group of processes that participate in the collective operation.
- All the processes that <u>belong to this communicator</u> **participate** in the operation,
- and all of them <u>must call</u> the collective communication function.
- Even though collective communication operations do not act like <u>barriers</u>,
- act like a virtual synchronization step.
- The parallel program should be written such that it behaves correctly even if a global synchronization is performed before and after the collective call.
- Barrier; the barrier synchronization operation is performed in MPI using the MPI_Barrier function.

```
int MPI_Barrier(MPI_Comm comm)
```

- The only argument of **MPI_Barrier** is the communicator that defines the group of processes that are synchronized.
- The call to MPI_Barrier returns only after all the processes in the group have called this function.

2.1 Broadcast

• **Broadcast**; the <u>one-to-all</u> broadcast operation is performed in MPI using the MPI_Bcast function.

• MPI_Bcast sends the data stored in the buffer buf of process source to all the other processes in the group.

- The data that is broadcast consist of *count* entries of type *datatype*.
- The data received by each process is stored in the buffer buf.
- Since the operations are virtually synchronous, they do not require tags.

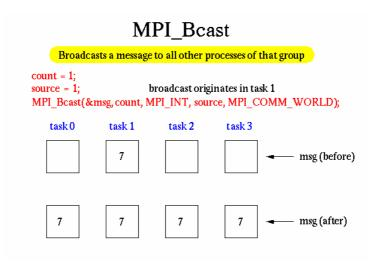


Figure 1: Diagram for Broadcast.

2.2 Reduction

• Reduction; the <u>all-to-one</u> reduction operation is performed in MPI using the MPI_Reduce function.

- combines the elements stored in the buffer *sendbuf* of each process in the group,
- using the operation specified in op,
- returns the combined values in the buffer *recvbuf* of the process with rank *target*.
- Both the *sendbuf* and *recvbuf* must have the same number of *count* items of type *datatype*.

- When *count* is more than one, then the combine operation is applied element-wise on each entry of the sequence.
- Note that all processes must provide a recubuf array, even if they are not the target of the reduction operation.

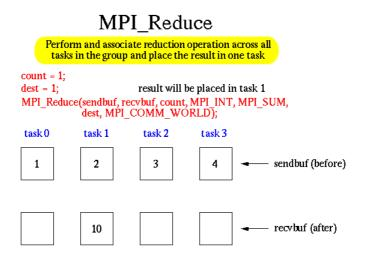


Figure 2: Diagram for Reduce.

- MPI provides a list of predefined operations that can be used to combine the elements stored in *sendbuf* (See Table 1).
- MPI also allows programmers to define their own operations.

2.3 Gather

• Gather; the <u>all-to-one</u> gather operation is performed in MPI using the MPI_Gather function.

• Each process, including the *target* process, sends the data stored in the array *sendbuf* to the *target* process.

Table 1: Predefined reduction operations.

Operation	Meaning	Datatypes
MPI_MAX	Maximum	C integers and floating point
MPI_MIN	Minimum	C integers and floating point
MPI_SUM	Sum	C integers and floating point
MPI_PROD	Product	C integers and floating point
MPI_LAND	Logical AND	C integers
MPI_BAND	Bit-wise AND	C integers and byte
MPI_LOR	Logical OR	C integers
MPI_BOR	Bit-wise OR	C integers and byte
MPI_LXOR	Logical XOR	C integers
MPI_BXOR	Bit-wise XOR	C integers and byte
MPI_MAXLOC	max-min value-location	Data-pairs
MPI_MINLOC	min-min value-location	Data-pairs

- As a result, the *target* process receives a total of p buffers (p is the number of processors in the communication comm).
- The data is stored in the array *recvbuf* of the target process, in a rank order.
- That is, the data from process with rank i are stored in the recvbuf starting at location i * sendcount (assuming that the array recvbuf is of the same type as recvdatatype).
- The data sent by each process must be of the same size and type.
- That is, MPI_Gather must be called with the *sendcount* and *send-datatype* arguments having the <u>same</u> values at each process.
- The information about the receive buffer, its length and type applies only for the target process and is ignored for all the other processes.
- The argument *recvcount* specifies the number of elements received by each process and <u>not the total number</u> of elements it receives.
- So, recvcount must be the same as sendcount and their datatypes must be matching.

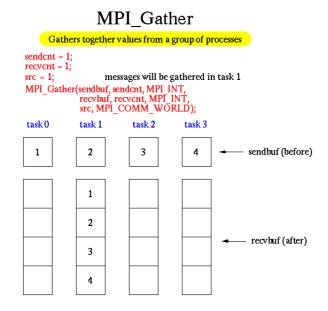


Figure 3: Diagram for Gather.

• MPI also provides the MPI_Allgather function in which the data are gathered to all the processes and not only at the target process.

- The meanings of the various parameters are similar to those for MPL-Gather;
- however, each process must now supply a *recubuf* array that will store the gathered data.
- In addition to the above versions of the gather operation, in which the sizes of the arrays sent by each process are the same, MPI also provides versions in which the size of the arrays can be different.
- MPI refers to these operations as the vector variants.

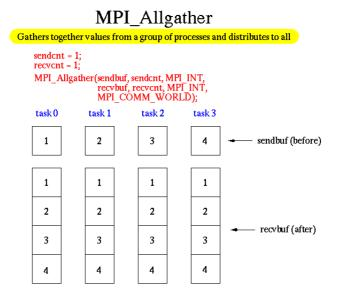


Figure 4: Diagram for All_Gather.

```
int *recvcounts, int *displs,
    MPI_Datatype recvdatatype, int target, MPI_Comm comm)

int MPI_Allgatherv(void *sendbuf, int sendcount,
    MPI_Datatype senddatatype, void *recvbuf,
    int *recvcounts, int *displs, MPI_Datatype recvdatatype,
    MPI_Comm comm)
```

• These functions allow a different number of data elements to be sent by each process by replacing the *recovcount* parameter with the array *recovcounts*.

2.4 Scatter

• Scatter; the <u>one-to-all</u> scatter operation is performed in MPI using the MPI_Scatter function.

• The *source* process sends a different part of the send buffer *sendbuf* to each processes, <u>including itself</u>.

- The data that are received are stored in *recvbuf*.
- Process i receives sendcount contiguous elements of type senddatatype starting from the i * sendcount location of the sendbuf of the source process (assuming that sendbuf is of the same type as senddatatype).
- Similarly to the gather operation, MPI provides a vector variant of the scatter operation, called **MPI_Scatterv**, that allows different amounts of data to be sent to different processes.

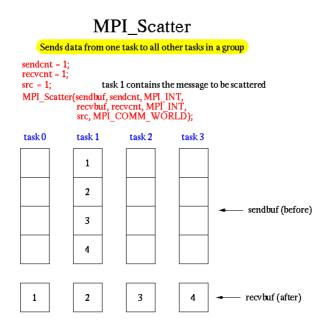


Figure 5: Diagram for Scatter.

2.5 All-to-All

• Alltoall; the <u>all-to-all</u> communication operation is performed in MPI by using the MPI_Alltoall function.

• Each process sends a different portion of the *sendbuf* array to each other process, including itself.

- Each process sends to process i sendcount contiguous elements of type senddatatype starting from the i * sendcount location of its sendbuf array.
- The data that are received are stored in the *recubuf* array.
- Each process receives from process *i recovount* elements of type *recovdatatype* and stores them in its *recovbuf* array starting at location *i * recovount*.
- MPI also provides a vector variant of the all-to-all personalized communication operation called **MPI_Alltoallv** that allows different amounts of data to be sent.

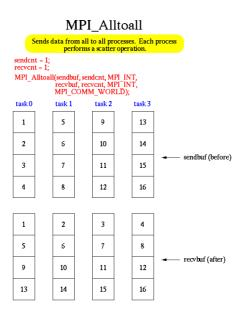


Figure 6: Diagram for Alltoall.

3 Groups and Communicators

- In many parallel algorithms, communication operations need to be restricted to certain subsets of processes.
- A general method for partitioning a graph of processes is to use **MPI_Comm_split** that is defined as follows:

- This function is a <u>collective operation</u>, and thus needs to be called by all the processes in the communicator *comm*.
- A new communicator for each subgroup is returned in the *newcomm* parameter.
- The function takes *color* and *key* as input parameters in addition to the communicator, and partitions the group of processes in the communicator *comm* into disjoint subgroups.
- Each subgroup contains all processes that have supplied the same value for the *color* parameter.
- Within each subgroup, the processes are ranked in the order defined by the value of the *key* parameter.
- Figure 7 shows an example of splitting a communicator using the MPI_Comm_split function.
- If each process called MPI_Comm_split using the values of parameters color and key as shown in Fig 7, then three communicators will be created, containing processes 0, 1, 2, 3, 4, 5, 6, and 7, respectively.

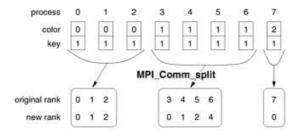


Figure 7: Using MPI_Comm_split to split a group of processes in a communicator into subgroups.